COSC 122 - Dr. Ramon Lawren

COSC 122 Computer Fluency

Computer Organization

Dr. Ramon Lawrence University of British Columbia Okanagan ramon.lawrence@ubc.ca

Key Points

- 1) The standard computer (von Neumann) architecture consists of a central processing unit (CPU) and memory that stores both instructions and data.
- 2) Understand the Fetch/Execute cycle performed by the CPU.

Page 2

COSC 122 - Dr. Ramon Lawrence

What Computers Can and Cannot Do

Computers can only deterministically perform or execute instructions to process information. The computer must have instructions to follow.

A computer has no imagination, intuition, or emotions. It has no intelligence, free will, or its own purpose.

We must specify precisely what the computer should do in the form of instructions and the associated data. We will see how a computer processes our instructions.

A computer is useful not because it is "smart" but because it can do simple operations very quickly.

◆A CPU at 1 GHz can perform about 1 billion operations/second.

Page 3



COSC 122 Dr. Pamon Lauran

Central Processing Unit

A computer contains a **Central Processing Unit** (**CPU**) with several components:

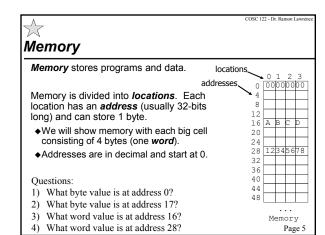
- ◆control unit responsible for fetching, decoding, and executing instructions
- ◆arithmetic/logic unit (ALU) responsible for performing mathematical functions (addition, subtraction, etc.) and logical operations (AND, OR, NOT)
- ◆registers specialized memory locations used during execution

The CPU is connected to input/output devices and main memory using the motherboard **system bus** (set of wires).

This architecture is referred to as a **von Neumann architecture** because it uses memory to hold both instructions and data.

◆The term came from the work of John von Neumann in 1945.

Page 4



Aside: Storing Characters in Memory

Recall that an ASCII character occupies one byte of space.

In the memory is the string HELLO WORLD stored at address $0. \ \ \,$

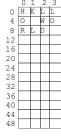
◆Remember that the computer stores things in binary. To the computer, this looks like: 48 45 4C 4C 4F 20 57 4F 52 4C 44 00.

⇒ Note that A = 65 = 41 (hex), B = 66 = 42 (hex), etc. Also, we terminated the string with NULL (00).

Questions:

1) Store the string "COMPUTER" in memory starting at address 20. End string with 00.

2) Store your name as a string starting at 16.



Memory

COSC 122 - Dr. Ramon Lawre

Computer Instructions

The CPU has hardwired only a very few basic operations or instructions that it can perform:

- ◆read a memory location into a register
- ♦write a register value to a memory location
- ◆add, subtract, multiply, divide values stored in registers
- shift bits left or right in a register
- ◆test if a bit is zero or non-zero and jump to new set of instructions based on the outcome
- ◆sense signals from input/output devices

All programs are composed of these basic operations.

Page 7



COSC 122 - Dr. Ramon Lawrence

The Fetch/Execute Cycle

The computer performs the following cycle of operations to process instructions:

◆Instruction Fetch (IF) - retrieve instruction from memory
 ◆Instruction Decode (ID) - lookup meaning of instruction

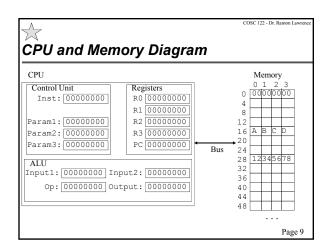
◆Data Fetch (DF) - fetch data for instruction
◆Instruction Execution (EX) - execute instruction

◆Result Return (RR) - return result to register

A special register called the $\it program\ counter\ (PC)$ stores the address of the next instruction to execute.

◆Since each instructor is 4 bytes long, the PC is incremented by 4 every time an instruction is executed unless a *branch* is performed.

Page S

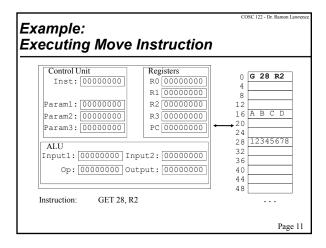


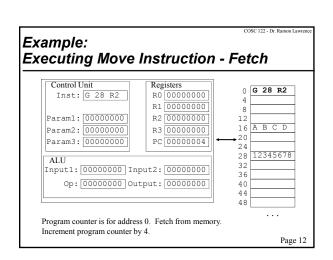
Decoding Computer Instructions

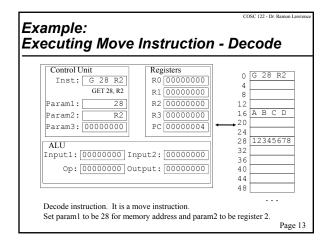
How the instructions are encoded in bits depends on the processor and computer architecture. Just like with the ASCII lookup table, each bit sequence represents some instruction.

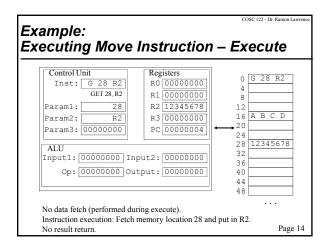
We will encode instructions using simple character strings.

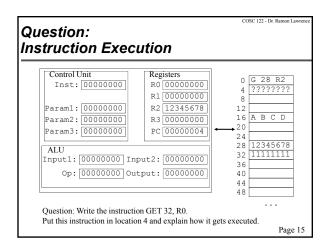
- ◆Each instruction has one, two, or three parameters or operands.
- ◆G [address] [register] Get data from memory at address and put in to the register
 - \Rightarrow e.g. G 16 R1 Get address 16 and put in register 1
- ◆P [address] [register] Put data in register to memory at address ⇒e.g. P 20 R2 – Put data in register 2 into memory address 20
- ullet+ [reg1] [reg2] [reg3] Store in reg3 result of reg1+ reg2
- [reg1] [reg2] [reg3] Store in reg3 result of reg1- reg2
 ⇒ e.g. + R0 R1 R2 Store in register 2 result of register 0 + register 1

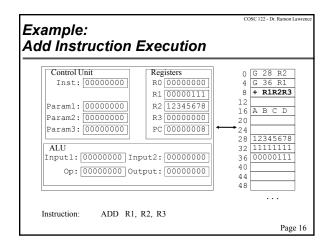


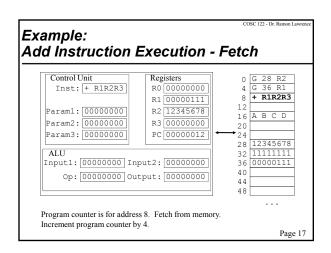





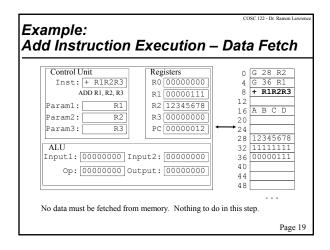


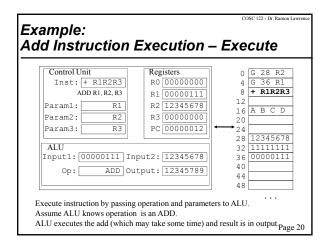


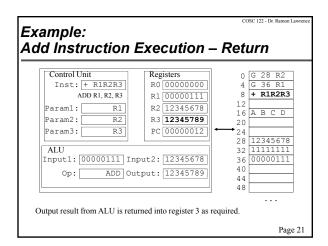


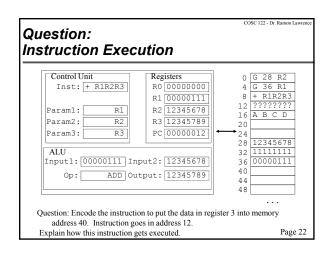




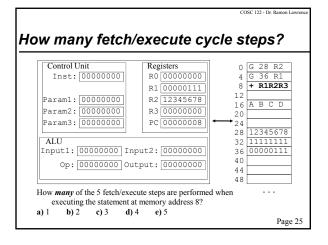


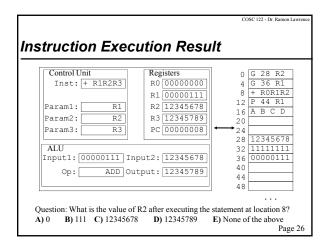






CPU Question: Which of these is NOT a component of the CPU? A) control unit B) arithmetic logic unit C) bus D) registers Page 23 Fetch/Execute Cycle Question: Put the steps in order for the Fetch/Execute cycle: 1) Data Fetch (DF) 2) Result Return (RR) 3) Instruction Execution (IE) 4) Instruction Fetch (IF) 5) Instruction Decode (ID) a) IF,ID,DF,IE,RR b) ID,IF,DF,RR,IE c) IF,IE,ID,DF,RR d) IF,DF,IE,ID,RR





COSC 122 - Dr. Ramon Lawrence

Challenge Question: Writing a Simple Program

Write a simple program that computes the following:

- ◆result = (A + B) * C
- ◆Assume A is at location 52, B is at 56, C is at 60.
- ◆Let A=5, B=2, C=10 then the result should be 70.
- ◆Store result at location 64.
- ♦Your program instructions should begin at address 0.

Be prepared to explain how the program works when executed.

HINT: You will need 6 instructions (3 GET, 1 ADD, 1 MULTIPLY, 1 PUT). Use the "*" to denote a multiply expression.

Page 27

COSC 122 - Dr. Ramon Lawren

Assembly and Machine Programming

The previous examples are similar to assembly programming.

Machine programming involves specifying commands directly in binary form. **Assembly language** is a slightly higher level of commands which look more like English commands (MOVE, ADD) that are then translated to machine language before execution

Most programmers do not write code in assembly or machine language because it is too low-level and time-consuming.

Page 28

COSC 122 - Dr. Ramon Lawrence

Higher-Level Programming

Higher-level programming languages (such as HTML and JavaScript) are more powerful and easier to use because they have more powerful features and functions.

- ◆The programmer does not have to specify all the details at a low-level and can use more general commands.
- ♦Note that this is another form of abstraction.

Every language for communicating instructions to the computer must ultimately be translated to machine language for execution.

◆The tools that translate to machine language are called *compilers*. Compilers verify that code has correct syntax before performing the translation.

Page 29

COSC 122 - Dr. Ramon Lawrence

Branch and Jump Instructions

One type of instruction that is available in all languages is called a **branch** or **jump instruction**.

A branch instruction allows the program to execute different parts of code depending on certain conditions. Example:

IF hungry THEN
eat something
ELSE
go work

A branch instruction is implemented by making a decision whether or not to branch (usually a comparison) then setting the program counter to the address of the next instruction.

COSC 122 - Dr. Ramon Lauren

Computer Speed

The speed that a computer can execute a program depends on many things:

- ◆the speed of the CPU
- ◆the speed of the bus, memory, and other devices
- ♦the type of program and its characteristics
- ♦the amount of parallelism and pipelining in the CPU

Historical example:

Apollo Guidance Computer had 2.048 MHz processor, 32KB of RAM, 4KB of ROM, and 8 16-bit registers.

Page 31

COSC 122 - Dr. Ramon Lawren

Computer Speed in GHz

The most basic measurement is the speed of the CPU clock because it is a rough estimate of the number of instructions that can be executed per second.

CPU speed is measured in hertz or cycles per second. The clock of typical CPUs perform billions (giga-) cycles per second, so the measurement is in giga-hertz (GHz).

◆A computer with a 2 GHz CPU has the potential for executing 2 billion instructions per second.

Note that measuring computer performance simply on clock speed has been used as a marketing tool. As computers have become faster and more complex, CPU clock speed in GHz is not the best measurement.

Page 3

COSC 122 - Dr. Ramon Lawrence

Aside: Advanced Processor Issues

Our explanation of how a processor works is a high-level abstraction of how they work in practice.

Processors may have multiple dedicated hardware, complex pipelining features, cache memory, and other optimizations.

Some other terminology:

- ◆dual/quad core means that there are two/four processing units on the same chip. The units may share subcomponents.
- ◆dual processor means that there are two separate processing units on different chips. Each processor appears distinct to the operating system.
- ◆32-bit or 64-bit describes the size of the basic memory unit and is also related to the bus size.

Page 33

COSC 122 - Dr. Ramon Lawren

Operating Systems

An operating system is software written to perform the basic operations that are necessary for the effective use of the computer that are not built into the hardware.

Three most widely used Operating Systems:

- ♦Microsoft Windows
- ◆Apple's Mac OS X
- ◆Linux/Unix

The operating system performs booting, memory management, device management, Internet connection, file management, and provides a platform for the execution and development of programs.

Page 34

COSC 122 - Dr. Ramon Lawrence

Computers and Electricity

Computer components consist of gates and circuits that control the flow of electricity.

A *gate* is a device that performs a basic operation on electrical signals

◆Common gates: AND, OR, NOT, XOR

A *circuit* is a combination of gates that performs a more complicated task.

Page 35

COSC 122 - Dr. Ramon Lawren

Constructing Gates using Transistors

A *transistor* may either conduct or block flow of electricity based on input voltage (functions like a switch).

◆Made of **semiconductor** material such as silicon.

An *integrated circuit* is contains both transistors and wires that connect them. manufactured during same process.

- ♦Invented by Jack Kilby and others at Texas Instruments in 1958. They received the Nobel Prize in Physics in 2000.
- ◆First integrated circuit:





Summary: Putting it All Together

- ◆An application is written by a programmer to solve a task using a programming language.
- ◆The application uses features of the operating system to perform certain functions.
- ◆The program is translated (compiled) into machine language for the computer to use. This form is simply a sequence of bytes.
- ◆The byte sequence (binary file) is read from the hard drive into memory by the operating system when executed.
- ◆The commands are executed using the fetch/execute cycle.
- ◆The commands are implemented in hardware on silicon on integrated circuits that are produced using photolithography.
- ◆The CPU contains a control unit and arithmetic logic unit that performs the basic operations. By controlling the flow of electricity, different states and operations are performed.

Page 3

Conclusion

The standard computer (von Neumann) architecture consists of a CPU, memory, a bus, and input/output devices.

The five basic steps of the fetch/execute cycle are:

- ◆Instruction Fetch
- ◆Instruction Decode
- ◆Data Fetch
- ♦Instruction Execution
- ◆Result Return

Hardware commands are encoded on integrated circuits using gates that consist of transistors etched on silicon (semiconductor).

Page 38

COSC 122 - Dr. Ramon Lawrence

Objectives

- ◆Describe the von Neumann architecture (computer anatomy). Draw the diagram, and list and explain its main components.
- ◆Explain the organization of memory in terms of locations and addresses.
- ◆Define and list examples of: input/output device, peripheral
- $\bullet List$ and explain the three major components of the CPU.
- ◆Advanced: Explain the key feature of the von Neumann architecture.
- ◆List some of the basic CPU instructions.
- ♦List and explain the five steps of the fetch/execute cycle.
- ◆Explain the purpose of the program counter register.
- ◆Advanced: Explain how instruction decoding works and be able to decode an instruction using our format.

Page 39

COSC 122 - Dr. Ramon Lawrence

Objectives (2)

- ◆Be able to explain and demonstrate the fetch/execute cycle for a small program.
- ◆Define: machine language, assembly language
- ◆Explain the difference between a high-level programming language and assembly/machine language.
- ◆Define: compiler
- ◆Define: branch instruction
- ◆List some factors in determining a computer's speed.
- ◆Define: gate, circuit, integrated circuit, transistor, semiconductor