

BRIAN 2HOU, JOSHUA COOPER, MICHAEL TURNER

Table of Contents

Mission Statement	3
Executive Summary	3
System Features	4
Walkthrough	6
Homepage	6
Login	8
Register	9
Shop for Stars	10
Individual Stars	11
Shopping Cart	12
Order Summary	13
My Info	
Order History	15
Admin Panel	16

Mission Statement

Our mission is to revive and expand the Union of Soviet Socialist Republics to the stars and beyond.

Executive Summary

It is our goal to provide stars for the resurrection and expansion of the Union of Soviet Socialist Republics. Our mission is to master the technology of animating and rehabilitating undead and reinstate our glorious leader Joseph Stalin - who even in death is a guiding star in our lives. Purchases with 'Stars for Stalin' are direct donations to the organization and its mission. Donators will be given the naming rights to the systems, planets, moons, and most importantly, a seat in the higher level of the Communist Party of the Soviet Union.

System Features

Final Overall System Features	Category	Possible Points	Points	Comments / Code Files	
Documentation (10 total points)					
Executive Summary (up to 1 page)	Core	2		(see above)	
System Features (2 pages)	Core	2		(included here)	
Walkthrough with screenshots (up to 10 pages)	Core	6		(see below)	
Hosting (10 total points)					
Running on cloud server	Advanced	10		http://sfs.notaserver.me/index.php	
Main/Home Page (up to 14 total points)					
Search for a product by name	Core	1		prodlist.php	
Browse products by category	Core	1 prodlist.php			
List products (by search/browse)	Core	1		prodlist.php	
List products with image	Core	1		prodlist.php (on hover)	
Page header with menu	Basic	1		include/header.php	
Page header shows current logged in user	Basic	1		include/header.php	
Dynamic products on page based on sales	Basic	2			
Improved UI (user-friendly, images, etc.)	Basic	2		prodlist.php/product.php/ showcart.php/order.php/etc.	
Product recommendation based on user	Advanced	4			
Shopping Cart (up to 8 total points)					
Add to shopping cart	Core	1		addcart.php	
View shopping cart	Core	1		showcart.php	
Update quantity (with data validation)	Basic	1		showcart.php	
Remove item from shopping cart	Basic	1		showcart.php	
Improved formatting/UI (e.g. in header bar)	Basic	1		include/header.php	
Cart stored in database between sessions	Basic	3			
Checkout (up to 9 total points)					
Checkout with customer id	Core	1		checkout.php	
Checkout with payment/shipment info	Basic	2			
Checkout with data validation	Basic	2		checkout.php	
Multiple shipments per order supported	Advanced	2			
Calculate taxes/shipping (by items/state)	Advanced	2			
Product Datail Dage (up to 3 total mainte)					
Product Detail Page (up to 2 total points)	Critical			was divide a bio	
Product detail page and item description	Core	1		product.php	
Product detail has an image from database	Core	1		product.php/displayImage.php	

User Accounts/Login (up to 12 total points)			
Create user account page	Basic	2	account/register.php
Create account with data validation	Basic	2	account/register.php
Edit user account info (address, password)	Basic	2	account/info.php
Login/logout	Core	1	account/login.php
			account/logout.php
Register user/Forgot password email	Advanced	4	account/login.php
			account/forgot-password.php
Page listing all orders for user	Core	1	listorder.php
Product Reviews (up to 5 total points)			
Ability to enter a review on a product	Basic	2	
Display product review on product detail	Basic	1	
page			
Restrict to one review per user on item	Advanced	2	
purchased			
Warehouses/Inventory (up to 5 total points	5)		
Display item inventory by store/warehouse	Basic	2	
Edit item inventory by store/warehouse	Advanced	3	
Administrator Portal (up to 19 total			
points)			
Secured by login	Core	1	account/admin.php
	_		include/auth.php
List all customers	Core	1	account/admin.php
List report showing total sales/orders	Core	1	account/admin.php
Report with a graph	Advanced	3	
Add new product	Basic	2	account/admin.php
Update/delete product	Basic	2	account/admin.php
Change order status/ship order	Basic	1	
Upload a photo to file system for product	Advanced	2	
OR: Upload a photo to database for product	Advanced	4	
Database restore with SQL script	Basic	2	loaddata.php
Add/update warehouse, customer	Basic	2	
Database System/General			
Implement some validation using triggers	Advanced	2	
Use AJAX for some pages	Advanced	4	prodlist.php (add to cart, could use a feedback popup eg. "Added to cart" but definitely does use ajax)
User interface and navigation/usability		Up to 5	include/header.php include/footer.php Bootstrapping on all pages, room for improvement but fairly slick interface
Others (your suggestions)		Up to 5	
Total: (out of 50 with maximum of 10			
bonus marks. i.e. 60 points out of 50 is			
max.)			

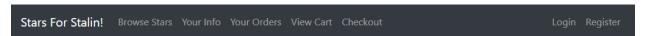
Walkthrough

Homepage

Connecting to SFS.notaserver.me will lead you to the "Homepage" of the website. The "Homepage" consists of the following links:

- Login
- Log out
- Register
- My Info
- Order History
- Shop for Stars

The home page also consists of a navigation bar located at the top of the site and an admin bar at the bottom of the site.



Stars For Stalin - филиал СССР

Login Log out Register

My Info Order History Shop for Stars

Navigation Bar

The "Navigation Bar" consists of links:

- Stars for Stalin (Homepage)
- Browse Stars (Shop for Stars)
- Your Info
- Your Orders (Order History)
- View Cart
- Checkout
- Login/Register

Stars For Stalin! Browse Stars Your Info Your Orders View Cart Checkout

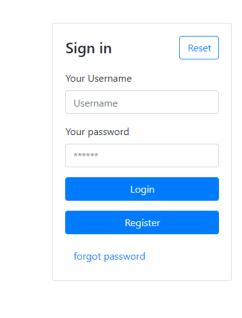
Login Register

Login

The "Login" page allows customers to log into their account so they can access other pages on the site. Admins are also able to login through the login page to access pages that only admins are able to view.

In order to login, users must enter their username and password into the form. Users can click "Reset" to reset the form.

Users may click "forgot password" in order to reset their password. You must enter your username in the username field.



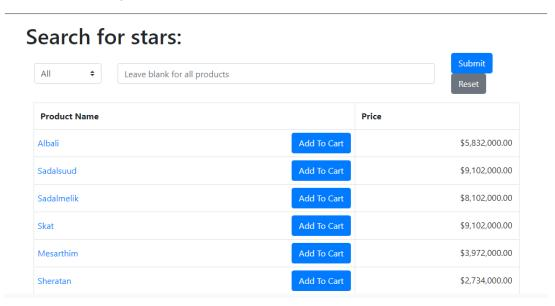
Register

The "Register" page allows users to create an account. Users must enter their first name, last name, email, phone number, address, city, state, postal code, country, username, and password in order to sign up. The username must not be taken in order to create an account. In the event of successful completion of the form, the user will be notified that their account has been completely set up.

Register
First name:
* This field cannot be left empty
Last name:
* This field cannot be left empty
Email:
* This field cannot be left empty
Phone Number:
Thore Number.
* This field cannot be left empty
Address:
Address.
* This field cannot be left empty
City:
City.
* This field cannot be left empty
* This field cannot be left empty
City:
* This field cannot be left empty
State:
* This field cannot be left empty
Postal Code:
* This field cannot be left empty
Country:
* This field cannot be left empty
Username:
* This field cannot be left empty
Password: * This field cannot be left empty
Register

Shop for Stars

The "Shop for Stars" page provides a list of stars which users can purchase. Stars are listed with their name and price. Users can click on the name of the star in order to be redirected to a page containing an image and description of the star. Users can also click on the "Add To Cart" button to add the star to the cart for purchase. At the top of the page, there is a filter tab and a search bar. Users can filter the stars based on the constellation which that star is located in. As well, users can use the search bar to search for stars individually based on the star's name.



Individual Stars

By clicking on the name of the star in the "Shop for Stars" page, you will be directed to the individual star. This page includes the star's name, photo, id, price and description. Clicking "Add to Cart" adds the star to the cart and clicking "Continue Shopping" will redirect you back to the "Shop for Stars" page. Example of the individual star "Albali" can be found below.

Albali

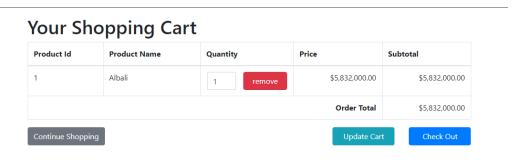


Add to Cart

Continue Shopping

Shopping Cart

The "Shopping Cart" page contains the products that the user has added to their cart. The products in the cart include a table of their id, name, quantity, price, and subtotal. Users can change the quantity of the product in their cart by changing the number entered in the table. At the bottom of the table, there are three buttons which include "Continue Shopping", "Update Cart", and "Check Out". The "Continue Shopping" button redirects the user back to the "Shop for Stars" page. The "Update Cart" button refreshes the table to update the products attributes. And the "Check Out" button will place their order and lead the user to their order summary.



Order Summary

The "Order Summary" page provides the list of items ordered from your shopping cart. Here, the user is given their order id, order date, customer id, and total amount of the order as well as the address, city, state, postal code, and country of which the order will be sent to.

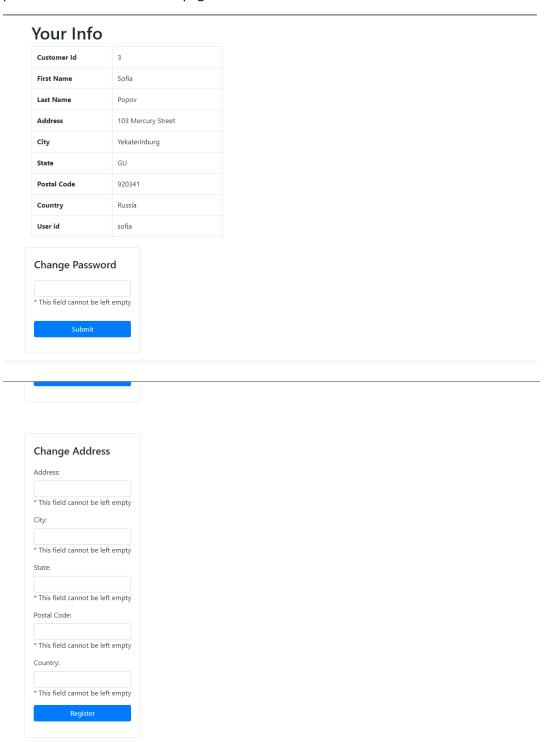
Your Order Summary

Product Name	Quantity	Price
Albali	1	\$5,832,000.00

Order Id	8
Order Date	2020-12-07
Customer Id	3
Total Amount	\$5,832,000.00
Address	103 Mercury Street
City	Yekaterinburg
State	GU
Postal Code	920341
Country	Russia

My Info

The "My Info" page provides the user with their information including their id, first name, last name, email, phone number, address, city, state, postal code, country, and user id. Users can also change their password and address on this page.



Order History

The "Order History" page gives the user's history of their orders. Their order id, order date, customer id, customer name, and total amount is provided along side the product id, quantity, and individual price of the product in the order. If the user accessing the page is an admin, the user has access to view all orders by all users.

Order Id	Order Date	Customer Id	Customer Name			Total Amo	unt
3	2019-10-15 03:30:22	3	Sofia Popov			\$140.00	
			Product Id		Quantity		Price
			6		2		\$25.00
			7		3		\$30.00
8	2020-12-07 00:00:00	3	Sofia Popov			\$5,832,000.	00
			Product Id	Qu	antity	Price	
			1	1		\$5,83	2,000.00
9	2020-12-07 00:00:00	3	Sofia Popov			\$5,832,000.	00
			Product Id	Qu	antity	Price	
			1	1			2,000.00

Admin Panel

The "Admin Panel" page contains the sales report of orders from users. The order date and total order amount is provided as a table to admins. Admins are provided a list of customers. Admins can also add/edit/delete products from this page.

Order Date	•				Tota	l Order A	mount										
2019-10-15	5				\$509	9.10											
2019-10-16	5				\$106	5.75											
2019-10-17	7				\$327	7.85											
2020-12-07	7				\$74,6	670,000.00)										
Custor	ners																
Customer	First Name	Last Name	Em	ail	Phone Address			City		State	Postal Code	Country	User Id	Password			
1	Admin		adr	min@sfs.ru									admin	admin			
2	Arnold	Anderson	a.aı	nderson@gmail.co	om	204- 103 111- AnyWhere 2222 Street		Winnipeg		МВ	R3X 45T	Canada	arnold	test			
3	Sofia	Popov	s.po	opov@gmail.com		204- 111- 2222	103 Mercury Street		Yekaterinburg		GU	920341	Russia	sofia	1234	1	
4	Denis	Smirnoff	d.sı	mirnoff@gmail.ca		572- 342-	222 Ve Avenue		Kazan		YU	222222	Russia	denis	5678		
anel																	
							5555										
6	Ivan	Semen	iov	ivan.semenov(-		piter	Sam	ara	VO 234161		Russia		ivan	246		
7	Vera	Fedoro	οv	v.fedorov@gm	nail.co	m	555- 666- 7777	555 Oms Saturn Street		isk OL		522241	Russi	Russia vei		357	
* This fie Category * This fie Product	name: eld cannot y ld: Description	be left emp	oty														
* This fie	eld cannot	be left emp	oty														
							S.	bmi	•								

be left empty
be left empty